



2016 Code Camp on Home Automation

Group 5: Atefe, Carlos, Emil, Joseph, Mustaqim & Valentin



Table of Contents

1. Introduction

2. Scenario

- 2.1. About our Scenario
- 2.2. Equipment used
- 2.3. Benefits
- 2.4. Calculated savings
- 2.5. Demo
- 3. Technology
 - 3.1. Operation
 - 3.2. Why?
 - 3.3. Benefits
- 4. Conclusion
- 5. Bibliography



Introduction

Code Camp on Platform Based Application Development

The idea of this code camp is to have sustainability through home automation

Introducing technologies of home automation (e.g. FS20, HomeMatic)

Setting scenarios based on available technologies



Scenario

Smart Office

- Automation of office environment
- Automation based on scheduling
- Reduction of energy consumption and modification of human behavior
- Educate employees to maintain good working behaviors



About our Scenario

From 07:00 : Starting the heating. Enabling power for lighting and office equipment

From 19:00 : Lowering the temperature from 20 to 18 °C. Continuously monitoring movement inside office space. Shutting down the lighting and heating when no movement have been detected for half an hour. Notify the end user by email of the shutdown times and how much extra energy they spent.



About our Scenario (2)


At midnight: Checking for open windows and notifying by e-mail in case windows were left open.

On the weekend and holidays : Shutting down heating and lighting.




Equipment used







- Radio3 linux server
- Thermostat FHT 80b
- Motion sensor FS20
- Door/window sensor FHT80







Benefits

- Reduce energy consumption/cost of heat and electrical systems during down-time
- Reduce security risks and decrease heating costs by ensuring windows remain closed
- Influence/teach employees to effects of their actions (bonus/penalty for keeping windows closed/opened)



Calculated savings (electric)

Per employee:

- 55 W light
- 14 W screen
- 85 W computer

Total: 154 W, Per 12h: 1824 Wh possibly saved nighttime per employee

In price: 0.167 euros per employee per day (Finland EUR 0.0915 per kWh) In CO₂: 0.4112 kgCO₂ per day (Finland, 0.2254 kgCO2 per kWh)

Yearly 60.955 euros, 150.088 kgCO₂ per year per employee



Calculated savings (heating)

Using setback during nights for thermostats savings can be up to 10~15% (D. Quentzel, ASHRAE J), and with using certain classifiers of temperature and comfort reductions up to 20% could be found (Hamdi M., IEEE).

1.23 euros per per square foot (National Grid), mean 890 square feet per employee (US EIA), total 1094.7 euros per employee per year without savings

Possible savings of 109 to 219 euros per year per employee (estimate)

170 to 280 euros saved per year per employee with our solution







Technology

EnOcean

EnOcean GmbH

Energy harvesting wireless technology

"No batteries"

ISO/IEC 14543-3-10



Operation

- Uses the 868 MHz, 902 MHz and 928 MHz frequency bands (worldwide)
- Telegrams are 1 ms in duration and transmitted at a rate of 125 kbps
- Telegram is repeated twice in the space of 40 ms (eliminate tx errors)
- Data packets are transmitted at random interval (small collisions)
- Range is about 300 m in the free field and up to 30 m inside buildings
- Unique 32-bit identification number (overlap with other wireless swithces)
- Enhanced data security features
- RF energy is only transmitted for the 1's of the binary data

Operation cont.

EnOcean core IP





Benefits

- Reduce planning and installation costs
- Maintenance-free for > 20 years
- Equivalent functionality as wired devices
- Flexible positioning and updating
- Reliable, long range communication
- No hazardous waste disposal
- Worldwide use
- No wires or batteries




Conclusion

Our system not only saves energy but also reduces environment pollution.

Along with using office automation to have sustainability in our working environment it is also important to consider human behavior and their impact.

Technologies of home automation should be more user friendly and affordable.





Bibliography

- M. Brander, A. Sood, C. Wylie, A. Haughton, J. Lovell, *Technical paper*|*electricity-specific emission factors for grid electricity*, (2011) <u>http://ecometrica-cms-media.s3.amazonaws.com/assets/media/pdf/electricity_factors_paper.pdf</u>
- Hamdi, M., & Lachiver, G. (1998, May). A fuzzy control system based on the human sensation of thermal comfort. In *Fuzzy* Systems Proceedings, 1998. IEEE World Congress on Computational Intelligence., The 1998 IEEE International Conference on (Vol. 1, pp. 487-492). IEEE.
- Quentzel, D. (1976). Night-time thermostat set back: fuel savings in residential heating.[Good Housekeeping Inst. test of one-family house]. ASHRAE J.;(United States), 18(3).
- National Grid, Customer Direct, Managing Energy Costs in Office Buildings, E Source companies LLC, 2002, <u>https://www9.nationalgridus.com/non_html/shared_energyeff_office.pdf</u>, Accessed 2016-03-03
- US Energy Information Administration (EIA), 2003 Commercial Buildings Energy Consumption Survey: RSEs for Building Characteristics Tables, https://www.eia.gov/consumption/commercial/data/2003/pdf/b1rse-b46rse.pdf, Accessed 2016-03-03
- EnOcean GmbH. "Company Profile | EnOcean About Us." <u>https://www.enocean.com/en/company-profile/</u>, accessed March 2016.
- EnOcean Alliance Inc. "EnOcean Wireless Standard IS/IEC 14543-3-10 EnOcean Alliance." <u>https://www.enocean-alliance.</u> org/en/enocean_standard/, accesed March 2016.
- The World Energy Harvesting Wireless Technology. From EnOcean GmbH website, <u>https://www.enocean.</u> com/en/technology/white-papers/, accessed March 2016.



LUT

Lappeenranta

University of Technology